



# MFO Balanced Fund, a Sub-Fund of MFO Funds **CLASS A - EUR**

#### OBJECTIVES AND INVESTMENT POLICY

#### Objectives

The Fund aims to preserve capital and generate long-term moderate capital growth. The investment horizon of the Fund is 5+ years. The Fund's investment strategy is characterized as conservative.

#### **Investment Policy**

The Fund is an actively managed fund investing in highly liquid assets for the medium to long term with emphasis on fixed income securities. The Fund's investment strategy is mainly implemented through investments in other collective investment schemes (fund of funds) without ruling out direct investments. The Fund invests mainly (approximately 60% of its net assets) in fixed income securities and predominantly in euro denominated investment grade government bonds. The Fund may also invest in corporate bonds and high yield bonds. The Fund may invest approximately 10% of its net assets in equity investments and up to 5% in alternative investments in an effort to enhance the Fund's performance and diversify its sources of return. Alternative investments include, but are not limited to, hedge funds, infrastructure, commodities, private equity and real estate. Exposure in currencies other than the euro is allowed to a limited extent.

#### Benchmark

While exposures will be monitored and comparisons will be conducted, the Fund will not at any time strictly adhere to a specific benchmark.



Performance is shown on a Net Asset Value (NAV) basis, in Euro, net of fees.

# **KEY FACTS Total AUM**

NAV per share	104.0				
Base currency Launch Date	EUR (Euro) 24/12/2018				
Domicilo	Cyprus				

UCITS Legal Status

MFO Asset Management Ltd **Fund Manager** Depositary Eurobank Cyprus LTD KPMG Limited Daily Auditor Liquidity

Weekly

Class A

CYF000000960 - Class A MFOBFCA CY Equity ISIN Bloomberg Code Accumulating Use of Income Minimum/Initial €200,000 per investor

Subscription

NAV frequency

Management Fee 0.70% Total Expense Ratio p.a. 1.30%

RISK C	ATEGO	RY					
Lower risk Higher risk							
$\leftarrow$							
Typically lower rewards				Typically higher rewards			
	_	2	_	_	6	_	

The risk category shown is not guaranteed and may shift over time. The lowest category does not mean risk-free investment. The fund is classified in category 3 as it predominantly invests in bonds, whose price is relatively less volatile.

# FUND PERFORMANCE

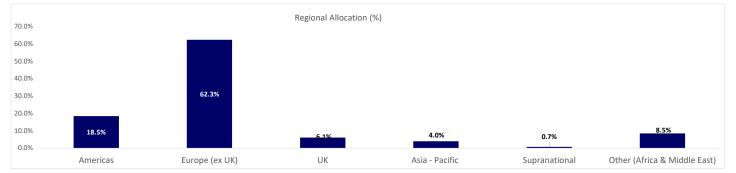
Cumulative (%)										
	1 Month	3 Months	6 Months	YTD	1 Year	2 Year	Since In	ception	Since Inc.	Annualised
	Sep-21	Jun21-Sep21	Mar21-Sep21	Dec20-Sep21	Sep20-Sep21	Sep19-Sep21				
	-1.29%	-0.03%	0.31%	-0.60%	1.17%	0.69%	4.0	4%	1.4	44%
Quarterly (%)										
10	2019 2Q 2019	3Q 2019	4Q 2019	1Q 2020	2Q 2020	3Q 2020	4Q 2020	1Q2021	2Q2021	3Q2021
-0	).55% 1.93%	1.93%	-1.49%	-3.46%	3.06%	1.55%	1.78%	-0.91%	0.34%	-0.03%

Performance Disclosures: Investment in units of the Fund has no guaranteed return and past performance does not predict future returns. The published performance represents past data. Past performance may not be a reliable guide to future performance. The value and income of any of your investments may fluctuate with market conditions and may lose some or all its value

# Portfolio Breakdown



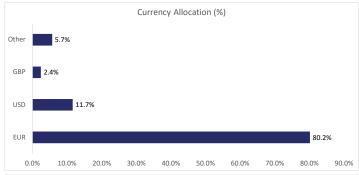
Top 10 Holdings (%)	
PIMCO GIS GLOBAL BOND FUND EUR (HEDGED)	10.20%
PICTET - EUR BONDS - I	8.60%
PARVEST BOND EURO GOVERNMENT - (I)	7.89%
PICTET - EUR GOVERNMENT BONDS - I	7.85%
ISHARES EURO GOVERNMENT BOND INDEX FUND INS	7.76%
PIMCO GIS EURO BOND FUND	6.14%
PIMCO GIS EURO CREDIT FUND	5.98%
XTRACKERS II EUROZONE GOVERNMENT BOND UCITS ETF 1C	5.96%
SCHRODER ISF - EURO CORPORATE BOND - C	5.29%
BLACKROCK GLOBAL FUNDS - EU HIGH YIELD BOND	5.29%
Total of Portfolio	70.96%

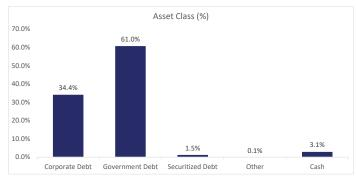


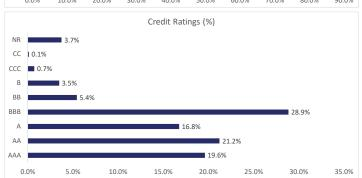


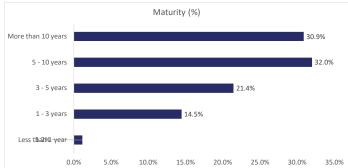




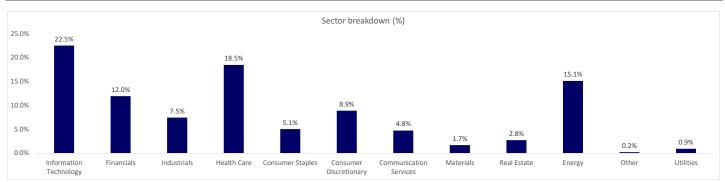








### **Equity Portfolio**



# **Key Risk Factors**

Investments in Funds involve numerous risks including, among others, interest rate risks, credit risks, high yield bond risks and liquidity risks, which are not adequately captured by the synthetic risk indicator and may negatively impact their value. The Fund may be exposed to the following risks: Interest rate risk: A rise in interest rates generally causes bond prices to fall, Credit risk: The risk that an issuer of a security held in the fund does not meet its obligations to the fund, High yield bond risk: High yield bonds (normally lower rated) generally carry greater market, credit and liquidity risks, Liquidity risk: In difficult market conditions, the fund may not be able to sell a security for full value or at all. This could affect performance and potentially causing the fund to defer or suspend redemptions of its units, Counterparty risk: Is the risk associated with a counterparty's ability to discharge its obligations in a financial transaction, such as payment, delivery, and settlement. Complete and detailed information on the risks entailed by investing in the Fund can be found in the KIID and the prospectus of the Fund (available on MFO website, https://mfoasset.com/).

#### Disclaime

MFO Asset Management Ltd is authorised and regulated by the Cyprus Securities and Exchange Commission (Licence No: AIFM19/56/2013) with corporate offices at 66 Akropoleos Avenue, 2012 Nicosia, Cyprus, Acropolis Tower, 1st Floor. The Company operates as a UCITS (Undertakings for Collective Investments in Transferable Securities) Management Company and as an Alternative Investment Fund Manager (AIFM) which fall within the provisions of the European Directives 2009/65/EC and 2011/61/EU respectively.

This document has been prepared using sources that are believed to be accurate at the time of publishing. Investors should not base any decision making on the above disclosed information and this document should not be considered as an invitation to invest in the units of the Fund. Past performance is not a guide to future performance and investments in units of the Fund have no guaranteed return. This product entails risks and may not be suitable for investors based on their knowledge, experience and financial situation. MFO or any of their directors or executives or employees will not be held liable for any loss arising from the use of this document or its content. This is a marketing communication. This is not a contractually binding document. Please refer to the prospectus and the KIID of the Fund (available on MFO website, https://mfoasset.com/) and do not base any final investment decision on this communication alone.